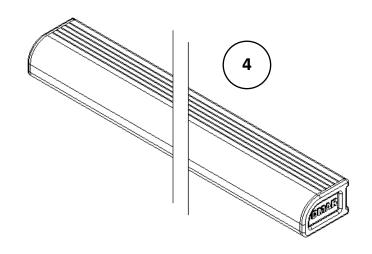
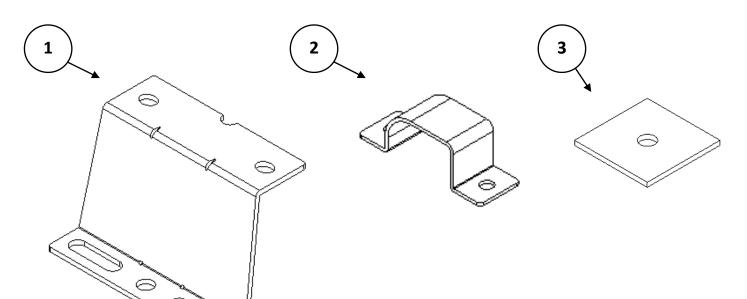
SUPPLIED FIXING KIT - DM6

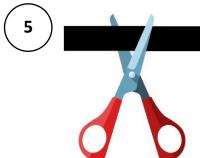
DESC	QTY	
M8X20mm BOLT	12	
M8 NYLOC NUT	8	
M8 WASHER	20	



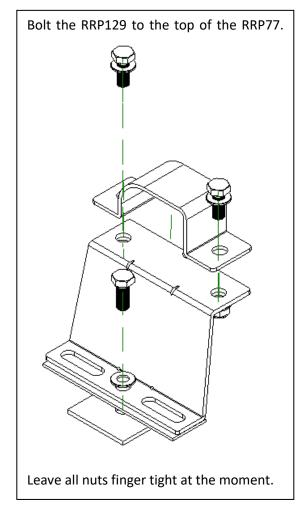
SUPPLIED COMPONENTS

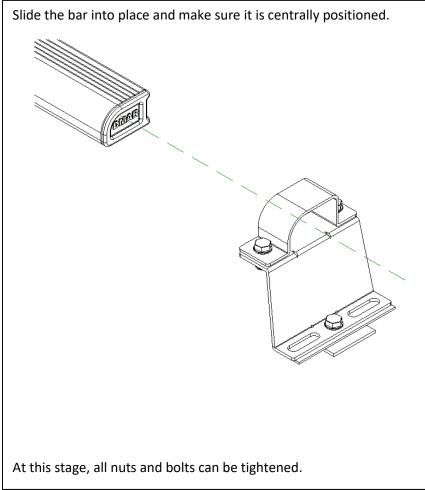
#	DESC	QTY	
1	RRP77	4	
2	RRP129	4	
3	SP5 RUBBER	4	
4	D BAR	2	
5	25mm FOAM	550mm	

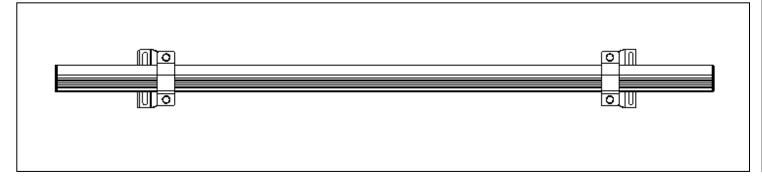




Cut the foam to length and stick to the bottom of the RRP77. Then, pierce through central hole.







Once in position, tighten all fixings to **8Nm**. Periodically check all fixings.



NOTES: Do not exceed vehicle manufacturers roof loading recommendations. Loads must be evenly distributed. All fixings and clamps need to be checked regularly for fatigue or wear and tightened or replaced when required. Paint damage to be touched up to prevent corrosion occurring. No liability is accepted by DEMAR for damage to vehicle or claims arising from use of roof rack. User must ensure all Health and Safety recommendations are complied.